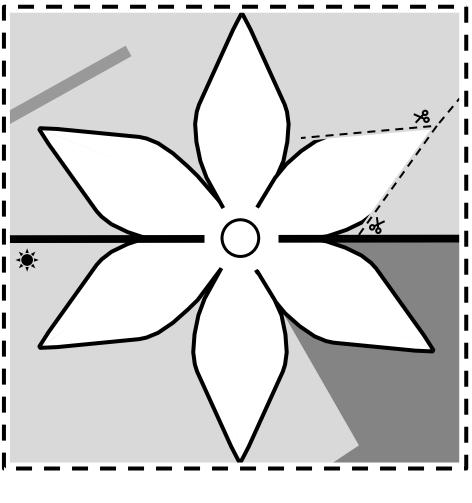
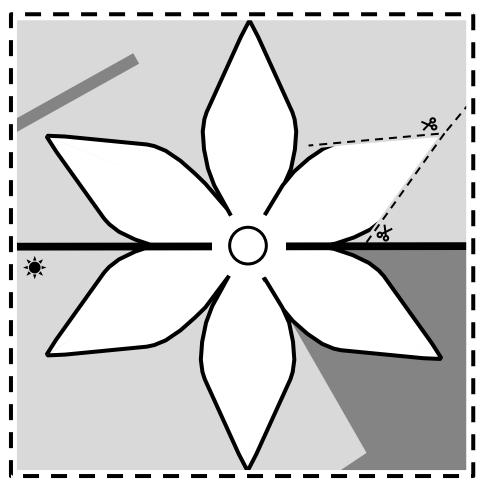
Flower Power

Mystery Science How do flowers bloom in the spring?

How To Make A Flower

- 1. Cut out a square along thick dashed lines.
- 2. Fold in half along thick black line so pattern is facing out.
- 3. Pull up corner with the sun until the edge meets the dark grey area. Fold.
- 4. Pull top left corner down until it meets bottom edge. Fold.
- 5. Cut along two dashed lines. Unfold.
- 6. Pull tip of each petal until it meets center circle. Fold. Repeat for all petals.





Love,

Dear

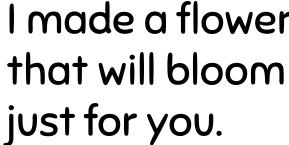
I made a flower that will bloom

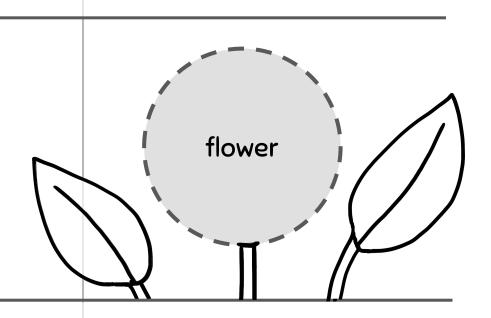
Ibisage

auoawos

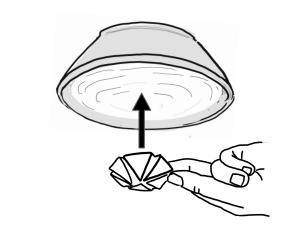
10f

A surprise





How To Make Your Flower Bloom



- S. Remove tape from the back. 1. Gently remove the flower from the card.
- up, in a shallow bowl of water. 3. Place your flower, with the petals facing.
- 4. Watch closely and enjoy!

Mystery science

How do flowers bloom in the spring?